

Quantum mushroom billiards

Barnett, Alex H. and Betcke, Timo

2007

MIMS EPrint: **2006.387**

Manchester Institute for Mathematical Sciences
School of Mathematics

The University of Manchester

Reports available from: <http://eprints.maths.manchester.ac.uk/>

And by contacting: The MIMS Secretary
School of Mathematics
The University of Manchester
Manchester, M13 9PL, UK

ISSN 1749-9097

Quantum mushroom billiards

Alex H. Barnett^{a)}

Department of Mathematics, Dartmouth College, Hanover, New Hampshire 03755, USA

Timo Betcke^{b)}

School of Mathematics, The University of Manchester, Manchester, M13 9PL, United Kingdom

(Received 28 September 2006; accepted 1 November 2007; published online 12 December 2007)

We report the first large-scale statistical study of very high-lying eigenmodes (quantum states) of the mushroom billiard proposed by L. A. Bunimovich [Chaos **11**, 802 (2001)]. The phase space of this mixed system is unusual in that it has a single regular region and a single chaotic region, and no KAM hierarchy. We verify Percival's conjecture to high accuracy (1.7%). We propose a model for dynamical tunneling and show that it predicts well the chaotic components of predominantly regular modes. Our model explains our observed density of such superpositions dying as $E^{-1/3}$ (E is the eigenvalue). We compare eigenvalue spacing distributions against Random Matrix Theory expectations, using 16 000 odd modes (an order of magnitude more than any existing study). We outline new variants of mesh-free boundary collocation methods which enable us to achieve high accuracy and high mode numbers ($\sim 10^5$) orders of magnitude faster than with competing methods. © 2007 American Institute of Physics. [DOI: [10.1063/1.2816946](https://doi.org/10.1063/1.2816946)]

Quantum chaos is the study of the quantum (wave) properties of Hamiltonian systems whose classical (ray) dynamics is chaotic. Billiards are some of the simplest and most studied examples; physically their wave analogs are vibrating membranes, quantum, electromagnetic, or acoustic cavities. They continue to provide a wealth of theoretical challenges. In particular “mixed” systems, where ray phase space has both regular and chaotic regions (the generic case), are difficult to analyze. Six years ago Bunimovich described¹ a mushroom billiard with simple mixed dynamics free of the usual island hierarchies of Kolmogorov-Arnold-Moser (KAM). He concluded by anticipating the growth of “quantum mushrooms;” it is this gardening task that we achieve here, by developing advanced numerical methods to collect an unprecedented large number n of eigenmodes (much higher than competing numerics² or microwave studies³). Since uncertainties scale as $n^{-1/2}$, a large n is vital for accurate spectral statistics and for studying the semiclassical (high eigenvalue) limit. We address three main issues: (i) The conjecture of Percival⁴ that semiclassically modes live exclusively in invariant (regular or chaotic) regions, and occur in proportion to the phase space volumes. (ii) The mechanism for dynamical tunneling, or quantum coupling between classically isolated phase space regions. (iii) The distribution of spacings of nearest-neighbor eigenvalues, about which recent questions have been raised.³ We show many pictures of modes, including the boundary phase space (the so-called Husimi function).

I. INTRODUCTION

The nature of eigenfunctions of linear partial differential operators in the short wavelength, or semiclassical limit re-

mains a key open problem which continues to engage mathematicians and physicists alike. When the operator is the quantization of a classical Hamiltonian dynamical system, the behavior of eigenfunctions depends on the class of dynamics. In particular, hyperbolic dynamics (exponential sensitivity to initial conditions, or chaos) leads to irregular eigenfunctions, the study of which forms the heart of a field known as “quantum chaos”⁵ or “quantum ergodicity.”^{6,7} The planar billiard, or particle undergoing elastic reflection in a cavity $\Omega \subset \mathbb{R}^2$, is one of the simplest examples. Billiards exhibit a menagerie of dynamical classes⁸ ranging from complete integrability (ellipses and rectangles) to complete ergodicity (e.g., Sinai billiard⁹). Bunimovich introduced the “mushroom” billiard^{1,10} with the novelty of a well-understood divided phase-space comprising a single integrable (KAM) region and a single ergodic region. (We note that a related Penrose-Lifshits mushroom construction⁵¹ continues to find use in isospectral problems.⁵²) As seen in Fig. 1(a), the mushroom is the union of a half-disk (the “hat”) and a rectangle (the “foot”); only trajectories reaching the foot are chaotic. The simplicity of its phase space has allowed analysis of phenomena such as “stickiness” (power-law decay of correlations) in the ergodic region.^{11,12}

The quantum-mechanical analog of billiards is the spectral problem of the Laplacian in Ω with homogeneous boundary conditions (BCs). Choosing Dirichlet BCs (and units such that $\hbar=2m=1$) we have

$$-\Delta\phi_j = E_j\phi_j \quad \text{in } \Omega, \quad (1)$$

$$\phi_j = 0 \quad \text{on } \partial\Omega. \quad (2)$$

This “drum problem” has a wealth of applications throughout physics and engineering.¹³ Eigenfunctions (or eigenmodes, modes) ϕ_j may be chosen to be real-valued and orthonormalized, $\langle\phi_i, \phi_j\rangle := \int_{\Omega} \phi_i(\mathbf{r})\phi_j(\mathbf{r})d\mathbf{r} = \delta_{ij}$, where

^{a)}Electronic mail: abb@math.dartmouth.edu.

^{b)}Electronic mail: timo.betcke@manchester.ac.uk.

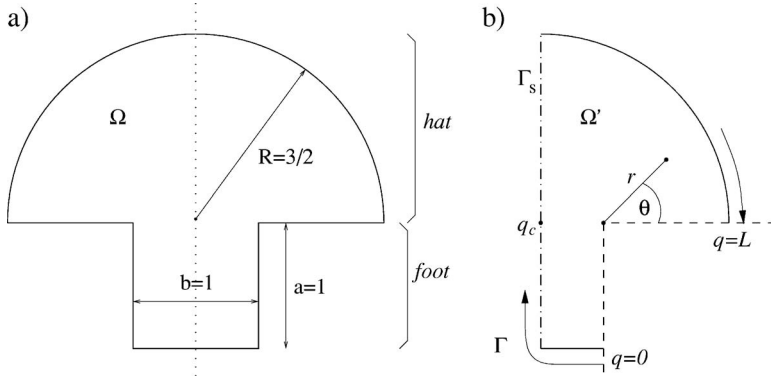


FIG. 1. (a) Mushroom billiard Ω used in this work. The dotted line shows the reflection symmetry. (b) Desymmetrized half-mushroom Ω' used for mode calculation, and polar coordinates. Dashed lines meeting at this corner are zeros enforced by basis functions. The remaining part of $\partial\Omega'$ is Γ , comprised of two pieces: Dirichlet boundary conditions on the parts shown as solid, while boundary conditions vary (see text) on the dashed-dotted vertical line Γ_s . Boundary coordinate $q \in [0, L]$ parametrizes Γ .

$d\mathbf{r} = dx dy$ is the usual area element. “Energy” eigenvalues $E_1 < E_2 \leq E_3 \leq \dots \rightarrow \infty$ may be written $E_j = k_j^2$, where the (eigen) wavenumber k_j is 2π divided by the wavelength.

Traditional numerical methods to compute eigenvalues and modes employ finite differences or finite elements (FEM). They handle geometric complexity well but have two major flaws: (i) it is very cumbersome to achieve high convergence rates and high accuracy, and (ii) since several nodes are needed per wavelength they scale poorly as the eigenvalue E grows, requiring of order E degrees of freedom (e.g., for the mushroom deMenezes *et al.*² appear limited to $j < 400$). The numerical difficulty is highlighted by the fact that *analog* computation using microwave cavities is still popular in awkward geometries.^{3,14}

In contrast, we use boundary-based methods, as explained in Sec. II. These (i) achieve spectral accuracy, allowing eigenvalue computations approaching machine precision as exhibited for low-lying modes in Sec. III, and (ii) require only of order $E^{1/2}$ degrees of freedom (with prefactor smaller than boundary integral methods¹⁵). Furthermore at high E we use an accelerated variant, the scaling method,^{16–18} which results in another factor of order $E^{1/2}$ in efficiency. These improvements allow us to find large numbers of modes up to $j \sim 10^5$; in Sec. IV we show such modes along with their Husimi (microlocal) representations on the boundary. Visualization of modes can be an important tool, e.g., in the discovery of scars.¹⁹

We are motivated by a growing interest in quantum ergodicity.^{7,20} For purely ergodic billiards, the Quantum Ergodicity Theorem^{21–24} (QET) states that in the $E \rightarrow \infty$ limit almost all modes become equidistributed (in coordinate space, and on the boundary phase space^{25,26}). However no such theorem exists for mixed billiards, thus numerical studies are vital. It is a long-standing conjecture of Percival⁴ that for mixed systems, modes tend to localize to one or another invariant region of phase space, with the occurrence in proportion to the phase space volumes, and that those in ergodic regions are equidistributed. (This has been tested in a smooth billiard,²⁷ and recently proved for certain piecewise linear quantum maps.²⁸) We test the conjecture via a matrix element (10) sensitive to the boundary (for numerical efficiency); we then can categorize (almost all) modes as regular or ergodic. We address two issues which have also been raised by recent microwave experiments in the mushroom.³ (i) The mechanism for dynamical tunneling²⁹ is unknown

(although it has been studied in KAM mixed billiards³⁰). In Sec. V we propose and test a simple model for coupling strength (related to Ref. 31) which predicts observed features of matrix element distributions. (ii) The level-spacing distribution, conjectured to be a universal feature,^{5,32} is studied in Sec. VI, where we also examine spacing distributions for regular and ergodic subsets of modes. Note that we use an order of magnitude more modes than any existing experiment or study. Finally we draw conclusions in Sec. VII.

II. NUMERICAL METHODS

In this section we outline the numerical methods that make our investigation possible; the reader purely interested in results may skip to Sec. III.

A. The method of particular solutions

Our set of basis functions, or *particular solutions*, $\{\xi_n(\mathbf{r})\}_{n=1 \dots N}$ satisfy $-\Delta \xi_n = E \xi_n$ at some trial eigenvalue parameter E , but do not individually satisfy Eq. (2). The goal is now to find values of E such that there exists nontrivial linear combinations $x_1 \xi_1 + x_2 \xi_2 + \dots + x_N \xi_N$, which are small on the boundary. These are then hopefully good approximations for an eigenfunction.

Let us make this precise. We define the space $\mathcal{H}(E)$ of trial functions at a given parameter E as

$$\mathcal{H}(E) = \text{Span}\{\xi_1, \dots, \xi_N\}.$$

If we denote by $\|u\|_{\partial\Omega}$ and $\|u\|_{\Omega}$ the standard L^2 -norm of a trial function $u \in \mathcal{H}(E)$ on the boundary $\partial\Omega$ and in the interior Ω , we can define the normalized boundary error (also called the tension) as

$$t[u] := \frac{\|u\|_{\partial\Omega}}{\|u\|_{\Omega}}. \quad (3)$$

It is immediately clear that $t[u] = 0$ for $u \in \mathcal{H}(E)$ if and only if u is an eigenfunction and E is the corresponding eigenvalue on the domain Ω . However, in practice we will rarely achieve exactly $t[u] = 0$. We therefore define the smallest achievable error as $t_m(E) := \min_{u \in \mathcal{H}(E)} t[u]$. This value gives us directly a measure for the error of an eigenvalue approximation E , namely, there exists an eigenvalue E_j such that

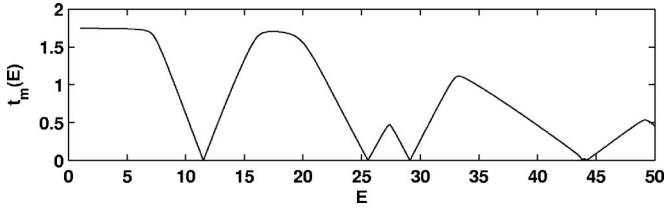


FIG. 2. The tension $t_m(E)$ plotted as a function of trial eigenvalue parameter E , for the half-mushroom with Dirichlet boundary conditions. The minima indicate the eigenvalues of this domain. Close to $E=44$ there is a cluster of two eigenvalues.

$$\frac{|E - E_j|}{E_j} \leq C t_m(E), \quad (4)$$

where C is an $O(1)$ constant that only depends on the domain Ω . This result is a consequence of error bounds of Moler and Payne.^{33,34} Hence, by searching in E for minima of $t_m(E)$ we find approximate eigenvalues with relative error given by a constant times $t_m(E)$. Figure 2 shows such a plot of $t_m(E)$ for our mushroom domain.

The implementation of this Method of Particular Solutions (MPS) depends on (i) basis set choice, and (ii) how to evaluate $t_m(E)$. The former we address in the next section. The latter requires a set of quadrature points $\{\mathbf{y}_i\}_{i=1 \dots M}$ on which to approximate the boundary integral $\|u\|_{\partial\Omega}$. One must take into account that Helmholtz basis sets tend to be ill-conditioned, that is, the $M \times N$ matrix A with entries $A_{in} := \xi_n(\mathbf{y}_i)$ becomes numerically rank-deficient for desirable choices of N . The tension $t_m(E)$ can then be given by the square-root of the lowest generalized eigenvalue of the matrix pair $(A^T A, B^T B)$, or by the lowest generalized singular value of the pair (A, B) , where B is identical to A except with the replacement of $\{\mathbf{y}_i\}$ by interior points.^{13,17,35} These different approaches are discussed in Ref. 36. Here, we use the generalized singular value implementation from Ref. 36, which is highly accurate and numerically stable. We note that these methods are related to, but improve upon, the plane wave method of Heller.³⁷

B. Choice of basis functions

In order to obtain accurate eigenvalue and eigenfunction approximations from the MPS it is necessary to choose the right set of basis functions. In this section we propose a basis set that leads to exponential convergence, i.e., errors which scale as e^{-cN} for some $c > 0$, as N the number of basis functions grows.

To achieve this rate we first desymmetrize the problem. The mushroom shape Ω is symmetric about a straight line going vertically through the center of the domain (see Fig. 1). All eigenmodes are either odd or even symmetric with respect to this axis. Hence, it is sufficient to consider only the right half, Ω' . The odd modes are obtained by imposing zero Dirichlet boundary conditions everywhere on the boundary $\partial\Omega'$ of the half mushroom. The even modes are obtained by imposing zero Neumann conditions on the symmetry axis Γ_s and zero Dirichlet conditions on the rest of $\partial\Omega'$.

Eigenfunctions of the Laplacian are analytic everywhere inside a domain except possibly at the boundary.³⁸ Eigenfunctions can be analytically extended by reflection at corners whose interior angle is an integer fraction of π .¹³ The only singularity appears at the re-entrant corner with angle $3\pi/2$ [where dashed lines meet in Fig. 1(b)]. Close to this corner any eigenfunction ϕ_j can be expanded into a convergent series of Fourier-Bessel functions of the form

$$\phi_j(r, \theta) = \sum_{n=1}^{\infty} a_n J_{2n/3}(k_j r) \sin \frac{2n}{3} \theta, \quad (5)$$

where the polar coordinates (r, θ) are chosen as in Fig. 1(b). The function J_α is the Bessel function of the first kind of order α .

The expansion (5) suggests that the basis set $\xi_n := J_{2n/3}(kr) \sin 2n/3 \theta$, where $k^2 = E$, might be a good choice since these functions capture the singularity at the re-entrant corner and automatically satisfy the zero boundary conditions on the segments adjacent to this corner [dashed lines in Fig. 1(b)]. Hence, we only need to minimize the error on the remaining boundary Γ which excludes these segments. The boundary coordinate $q \in [0, L]$ parametrizes Γ ; its arc length is $L = 3(1 + \pi/4)$. This Fourier-Bessel basis originates with Fox, Henrici, and Moler³⁹ for the L-shaped domain; we believe it is new in quantum physics. In Ref. 40, the convergence properties of this basis set are investigated and it is shown that for modes with at most one corner singularity the rate of convergence is exponential. Indeed, in practice we find $t_m(E_1) = O(e^{-cN})$ for some $c > 0$ as the number N of basis functions grows. Hence, for the minimum \hat{E} of $t_m(E)$ in an interval containing E_1 , it follows from Eq. (4) that

$$\frac{|\hat{E} - E_1|}{E_1} \leq C t_m(\hat{E}) \leq C t_m(E_1) = O(e^{-cN}),$$

which shows the exponential convergence of the eigenvalue approximations \hat{E} to E_1 for growing N .

C. Scaling method at high eigenvalue

For all odd modes apart from the lowest few we used an accelerated MPS variant, the *scaling method*,^{16–18} using the same basis as above (to our knowledge the scaling method has not been combined with a re-entrant corner-adapted basis before now). Given a center wavenumber k_0 and interval half-width Δk , the scaling method finds all modes ϕ_j with $k_j \in [k_0 - \Delta k, k_0 + \Delta k]$. This is carried out by solving a single indefinite generalized eigenvalue problem involving a pair of matrices of the type $A^T A$ discussed above. The “scaling” requires a choice of origin; for technical reasons we are forced to choose the singular corner. Approximations to eigenvalues lying in the interval are related to the matrix generalized eigenvalues, and the modes to the eigenvectors. The errors grow¹⁷ as $|k_j - k_0|^3$, thus the interval width is determined by the accuracy desired; we used $\Delta k = 0.1$ which ensured that $t_m(E)$ errors associated with the modes rarely exceeded 3×10^{-4} . Since the search for minima required by the MPS has been avoided, and on average $O(k)$ modes live in each

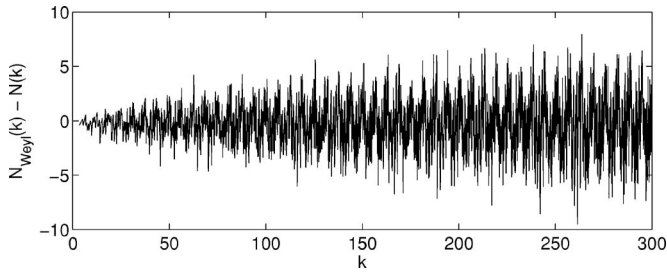


FIG. 3. Difference between the mode counting function $N(k)$ and the two-term Weyl's prediction $N_{\text{Weyl}}(k)$ defined by Eq. (6), for the 16 061 odd-symmetric eigenvalues with $k_j < 300$.

interval, efficiency per mode is thus $O(k) = O(E^{1/2})$ greater than the MPS. By choosing a sequence of center wavenumbers k_0 separated by $2\Delta k$, all modes in a large interval may be computed. Rather than determine the basis size N by a convergence criterion as in Sec. II B, for $E > 10^3$ we use the Bessel function asymptotics; for large order $J_\alpha(x)$ becomes exponentially small for $x/\alpha < 1$ (the turning point is $x = \alpha$). Equating the largest argument kR (with $R = 3/2$) with the largest order $2N/3$ gives our semiclassical basis size $N \approx 9k/4 = O(E^{1/2})$.

We are confident that the scaling method finds all odd modes in a desired eigenvalue window. For instance we compute all 16 061 odd symmetry modes with $k_j < 300$, using 1500 applications of the scaling method (at $k_0 = 0.1, 0.3, \dots, 299.9$). This computation takes roughly 2 days of CPU time (all calculation times are reported for one core of a 2.4 GHz Opteron running C++ or MATLAB under linux/GNU). We verify in Fig. 3 that there is zero mean fluctuation in the difference between the (odd) level-counting function $N(k) := \#\{j: k_j \leq k\}$ and the first two terms of Weyl's law,⁵

$$N_{\text{Weyl}}(k) = \frac{\text{vol}(\Omega')}{4\pi} k^2 - \frac{|\partial\Omega'|}{4\pi} k, \quad (6)$$

where $|\partial\Omega'|$ is the full perimeter of the half mushroom domain. Note that there is no known variant of the scaling method that can handle Neumann or mixed BCs, hence we are restricted to odd modes. It is interesting that the method is still not completely understood from the numerical analysis standpoint.^{16–18}

In applying the scaling method to the mushroom, the vast majority of computation time involves evaluating Bessel functions $J_\alpha(x)$ for large nonintegral α and large x . This is especially true for producing 2D spatial plots of modes as in Fig. 4, for which of order 10^9 evaluations are needed (1 h CPU time). We currently use independent calls to the GSL library⁴¹ for each $J_\alpha(x)$ evaluation. This is quite slow, taking between 0.2 and 50 μs per call, with the slowest being in the region $\alpha < 50$, $10^2 < x < 10^3$. However, we note that Steed's method,^{42,43} which is what GSL uses in this slow region, is especially fast at evaluating sequences $J_\alpha(x)$, $J_{\alpha-1}(x)$, $J_{\alpha-2}(x)$, \dots , and that since α is a multiple of a rational with denominator 3, only 3 such sequences would be

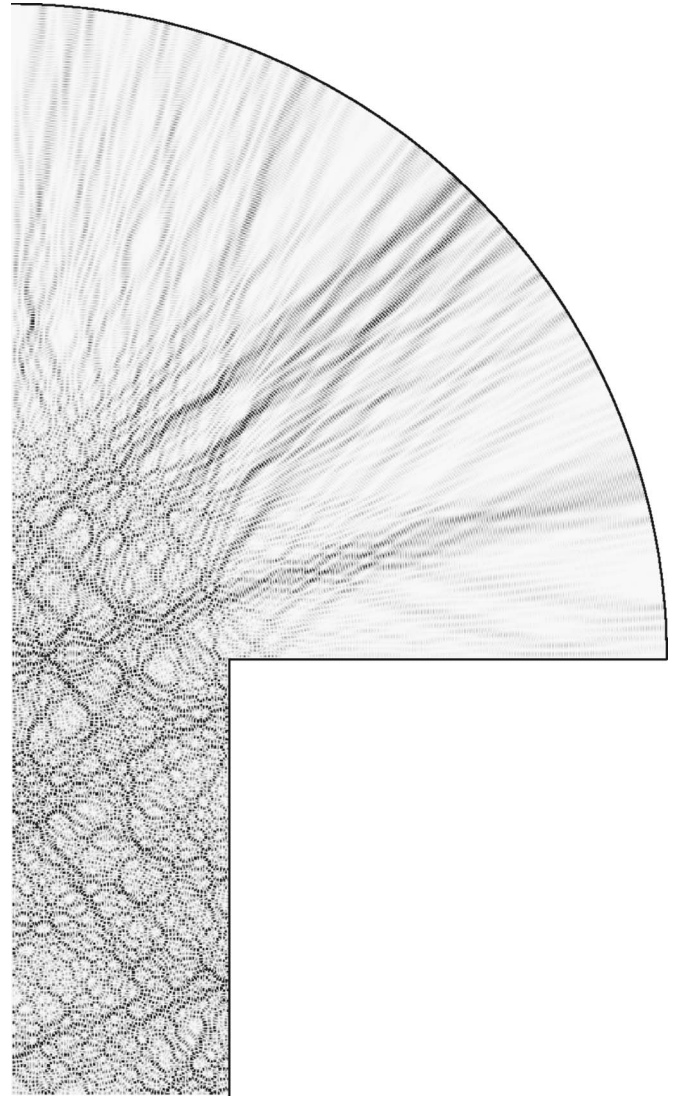


FIG. 4. High-energy eigenmode with $k_j = 499.856\dots$, at around odd mode number $j \approx 45\,000$. This mode appears to live in the ergodic region.

needed to evaluate all basis functions $\{\xi_m(\mathbf{r})\}_{m=1\dots M}$ at a given location \mathbf{r} . We anticipate at least an order of magnitude speed gain could be achieved this way.

III. LOW EIGENVALUE MODES

In this section we present highly accurate results for the first few even and odd modes. Odd modes are obtained by solving the eigenvalue problem with zero Dirichlet boundary conditions on the half mushroom from Fig. 1(b), using the MPS, by locating minima in the tension function of Fig. 2. In Table I(a) the eigenvalues are listed to at least 10 significant digits, and in Fig. 5(a) the corresponding modes are plotted. We emphasize that it is the exponential convergence of our basis that makes such high accuracies a simple task.

For even modes we impose Neumann BCs on Γ_s and Dirichlet BCs on the remaining part of Γ . This was achieved in the MPS by modifying the tension function (3) to read

TABLE I. Tables of (a) lowest 10 odd and (b) lowest 10 even eigenvalues of the mushroom. All digits shown are believed to be correct.

	j	E_j		j	E_j
a)	1	11.507 908 98	b)	1	5.497 868 889
	2	25.550 152 54		2	13.363 962 53
	3	29.124 676 10		3	18.067 786 79
	4	43.856 983 00		4	20.805 793 68
	5	44.208 992 53		5	32.589 926 04
	6	53.052 597 77		6	34.194 889 64
	7	55.200 116 30		7	41.911 982 64
	8	66.423 329 21		8	47.375 671 40
	9	69.225 768 22		9	54.624 970 98
	10	82.010 937 12		10	65.187 132 35

$$t[u] := \frac{(\|\partial_n u\|_{\Gamma_s}^2 + \|u\|_{\Gamma_s}^2)^{1/2}}{\|u\|_{\Omega}}, \quad (7)$$

where the normal derivative operator on the boundary is $\partial_n := \mathbf{n} \cdot \nabla$, the unit normal vector being \mathbf{n} . Table I(b), gives the smallest 10 even modes on the mushroom billiard, and the corresponding modes are plotted in Fig. 5(b).

Although we are far below the semiclassical regime we already see properties of the underlying classical dynamical

system. For example, the eighth odd and the sixth even mode live along a caustic and therefore show features of the classically integrable phase space while the seventh odd and tenth even mode already shows features of the classically ergodic phase space. For comparison, in Fig. 6 we show some odd modes with intermediate eigenvalues of order 10^4 (odd mode number of order 10^3), a similar quantum number to that measured in a microwave cavity by Dietz *et al.*³ As these authors noted, modes at this energy usually live in either the integrable or to the ergodic regions of phase space; we pursue this in detail in Sec. V.

IV. BOUNDARY AND HUSIMI FUNCTIONS

We choose a Poincaré surface of section (PSOS) (Ref. 5) defined by Birkhoff coordinates $(q, p) \in \Gamma \times [-1, 1] =: Z$, where q is the boundary location as before [see Fig. 1(b)] and p is the tangential velocity component, in the clockwise sense, for a unit speed particle. (If the incident angle from the normal is θ , then $p = \sin \theta$.) The structure of this PSOS phase space is shown in Fig. 7. Our choice (which differs from that of Porter *et al.*¹⁰) is numerically convenient since it involves only the part of the boundary on which matching is done (Sec. II). Despite the fact that it does not cover the




FIG. 5. The first 10 odd (a) and even (b) modes of the mushroom shape, shown as density plots. Eigenvalue increases rightwards from the top left. White corresponds to positive and black to negative values.

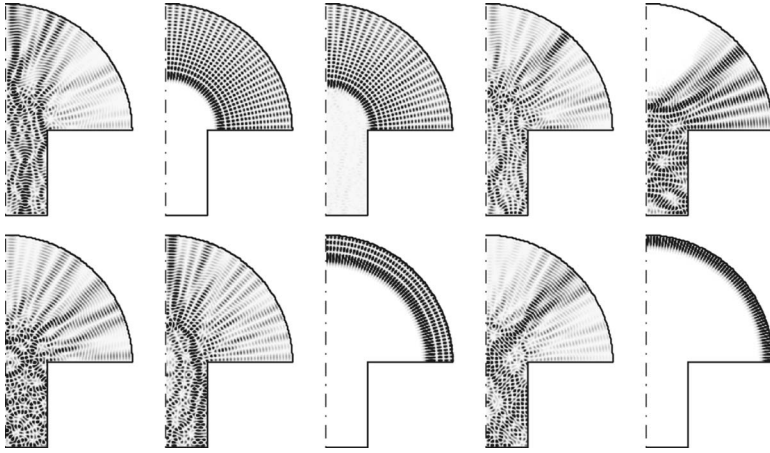


FIG. 6. The 10 odd modes of the mushroom whose eigenwavenumbers lie in the range $90 < k_j < 90.35$, at mode number at about $j \approx 1430$. Intensity $|\phi_j|^2$ is shown with zero white and larger values darker.

whole boundary $\partial\Omega'$, it is a valid PSOS since all trajectories must hit Γ within bounded time.

Integrable phase space consists of precisely the orbits which, for all time, remain in the hat¹ but which never come within a distance $b/2$ from the center point q_c . [This requirement is needed to exclude the zero-measure set of marginally unstable periodic orbits (MUPOs) in the ergodic region which nevertheless remain in the hat for all time.^{11,12}] Simple geometry shows that the curved boundary between ergodic and integrable regions consists of points (q, p) satisfying

$$q - q_c = \frac{b/2}{\sqrt{1-p^2}}, \quad \text{for } p^2 \leq p_0^2 := 1 - \frac{b^2}{4R^2}. \quad (8)$$

For our shape, $q_c = a + b/2 = 3/2$, $p_0^2 = 8/9$. In the domain $q \in [q_c + R, L]$ the boundary occurs at the lines $p = \pm b/2R = \pm 1/3$. Successive bounces that occur on Γ are described by the PSOS billiard map $f: Z \rightarrow Z$. Any such Poincaré map is symplectic and therefore area-preserving.⁵

The quantum boundary functions $\partial_n \phi_j(q)$ for $q \in [0, L]$ are convenient and natural representations of the modes. Note that they are not $L^2(\partial\Omega)$ normalized; rather they are normalized according to a geometrically weighted L^2 boundary norm via the Rellich formula (see Refs. 18 and 44)

$$\int_{\partial\Omega} (\mathbf{r} \cdot \mathbf{n}) |\partial_n \phi_j|^2 dq = 2E_j, \quad (9)$$

where $\mathbf{r}(q)$ is the location of the boundary point q relative to an arbitrary fixed origin. Figure 8 shows the intensities of the first 600 odd boundary functions. Features include an ab-

sence of intensity near the corners (over a region whose size scales as the wavelength). The region $3 < q < L$, in which phase space is predominantly integrable, has a more uniform intensity than $0 < q < 2$, which is exclusively ergodic. The region $2 < q < 3$ is almost exclusively integrable, but is dominated by classical turning-points corresponding to caustics; these appear as dark Airy-type spots. In $1/2 < q < 3/2$ there are horizontal dark streaks corresponding to horizontal “bouncing-ball” (BB) modes in the foot. Finally, a series of slanted dark streaks is visible for $3/2 < q < 2$; these interesting fringes move as a function of wavenumber and we postpone analysis to a future publication.

In Fig. 9 we show a sequence of 20 much higher modes with consecutive eigenvalues near wavenumber $k = 500$ (eigenvalue $E = 2.5 \times 10^5$). These modes are a subset of the modes produced via a single generalized matrix eigenvalue problem (of size $N \approx 1200$) using the scaling method at $k_0 = 500$. The full set of 77 modes (evaluating boundary functions) took only 20 min CPU time. Typical tension $t_m(E)$ values were below 10^{-3} . Naively applying Eq. (4), we would conclude only about 3 relative digits of accuracy on eigenvalues. However, it is possible to rigorously improve this bound by factor $O(E_j^{1/2})$,³⁵ giving about 6 digits.

Figure 4 shows the 14th in the sequence in more detail. The corresponding boundary function is shown in Fig. 10(a), along with the intensity, and its Husimi distribution. The Husimi distribution is a coherent-state projection of the mode onto the PSOS phase space (see Appendix A). The

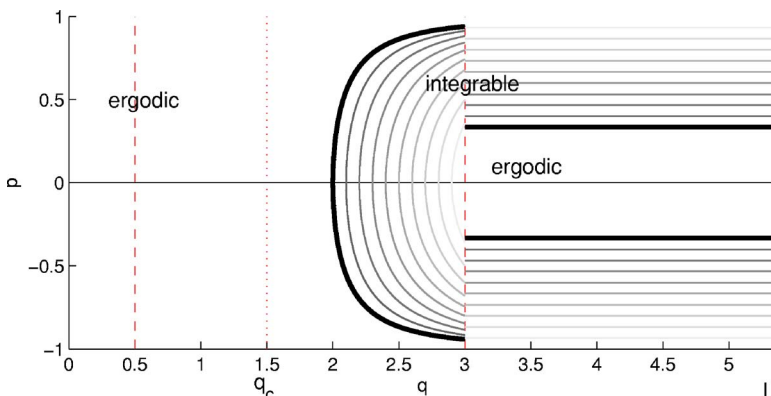


FIG. 7. (Color online) Poincaré surface of section (PSOS), that is, the classical phase space in boundary coordinates q [as shown in Fig. 1(b)] and p (sin of incidence angle). Vertical dashed lines show location of corners. The vertical dotted line shows location of q_c the focal point of the hat. The dark line shows the border of integrable phase space; note that $q=2$ corresponds to the smallest possible caustic for integrable phase space. Families of orbits defined by constant angular momentum are shown by lines in the integrable region. Note that they exchange vertical ordering at the corner, as indicated by their gray scale color labeling.

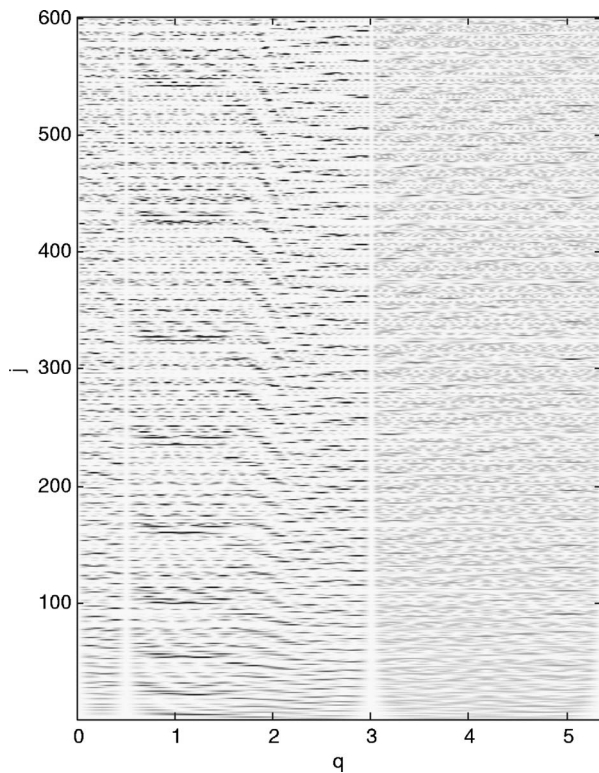


FIG. 8. Intensity of boundary normal-derivative functions $|\partial_n \phi_j(q)/k_j|^2$, plotted vs boundary coordinate q on the horizontal axis and odd mode number $j \in [1, 600]$ on the vertical. The density plot shows white as zero, and larger values are darker.

choice of the aspect ratio σ is somewhat arbitrary but it is expected¹⁹ that phase space structures have spatial scale $O(k^{-1/2})$, so we chose a scaling similar to this; with $k=500$ we used $\sigma=0.076$. By comparing the phase space (Fig. 7) we see localization to the ergodic region. The only part of the ergodic phase space that is not well covered contains BB modes in the foot (the white “box”). A scar is also visible as the 9 darkest spots: 4 pairs of spots surrounding the white box correspond to 4 bounces in the foot, and a single spot at $q \approx 5$ corresponds to a normal-incidence bounce off the circular arc. By contrast, Fig. 10(b) shows the boundary function of a mode living in the regular region (the 15th in Fig. 4); the energy-shell localization is clear. The full set of 20 Husimi functions is shown in Fig. 11. We remind the reader that in purely ergodic systems boundary functions obey the QET (Refs. 25 and 26) with almost every $\partial_n \phi_j/k_j$ tending to an invariant Husimi density of the form $C\sqrt{1-p^2}$. We might expect a similar result for the ergodic subset of modes in the ergodic phase space of the mushroom. However, Fig. 11 highlights that, despite being at a high mode number of roughly 45 000, we are still a long way from reaching any invariant density; the 7 ergodic modes have highly nonuniform distributions.

V. PERCIVAL'S CONJECTURE AND DYNAMICAL TUNNELING

In the small set of 20 high-lying modes discussed above, Percival's conjecture holds: modes are either regular or cha-

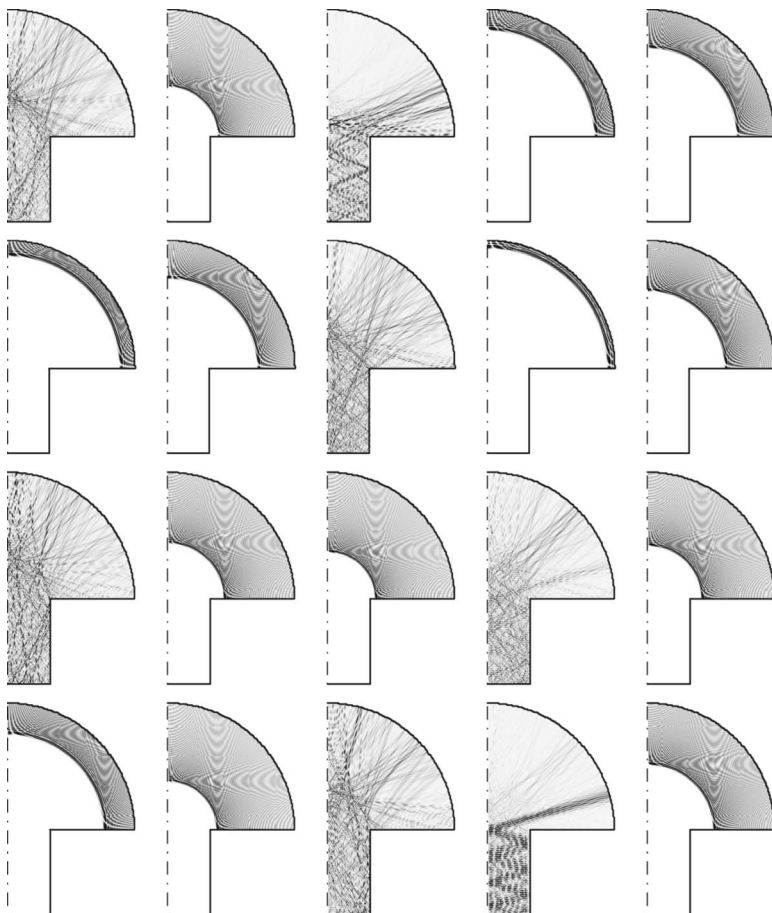


FIG. 9. Twenty high-eigenvalue consecutive modes, covering the range $k_j \in [499.800, 499.869]$, with mode number $j \approx 45\,000$. Mode number increases horizontally from the top left. $|\phi_j|^2$ is shown with zero white and larger values darker.

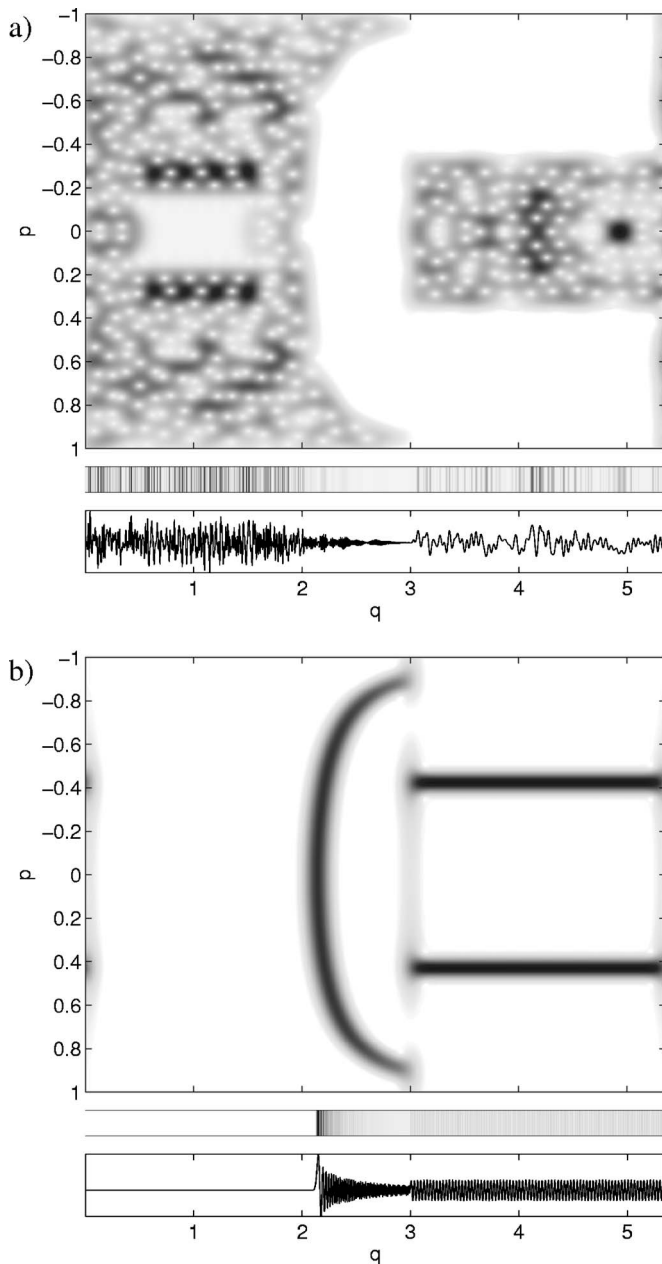


FIG. 10. (a) The mode of Fig. 4 Husimi distribution $H_{\partial_n \phi_j, \sigma}(q, p)$ defined by Eq. (A4) (top), density plot of $|\partial_n \phi_j|^2$ (middle), and graph of $\partial_n \phi_j$ (bottom). Note the q coordinate is common to the three plots. (b) Similar representation of the next highest mode at $k_j=499.858$, the 15th in the sequence of Fig. 9, which lives in the regular region.

otic but not a mixture of both. We will now study this statistically with a much larger set, the first $n=16\,061$ odd modes corresponding to $0 < k_j < 300$. Since the PSOS phase space in $0 < q < 3/2$ is ergodic for all p , the following “foot-sensing” quadratic form, or diagonal matrix element, is a good indicator of an ergodic component,

$$f_j := \frac{1}{2E_j} \int_0^{3/2} (\mathbf{r} \cdot \mathbf{n}) |\partial_n \phi_j|^2 dq, \quad (10)$$

where, as Fig. 1(b) shows, $\mathbf{r} \cdot \mathbf{n}$ takes the value 1 for $0 < q < 1/2$, and $1/2$ for $1/2 < q < 3/2$. [The weighting by $\mathbf{r} \cdot \mathbf{n}$ is

chosen to mirror Eq. (9); scaling by E_j is necessary for a well-defined semiclassical limit.^{25,45]}

The observed distribution of f_j is shown in Fig. 12(a). The main feature is a cluster around $O(1)$ (we associate with ergodic modes) and a wider distribution of smaller values (predominantly regular modes). We have tested that the apparent cluster lying roughly from 10^{-14} to 10^{-9} is merely an artifact reflecting the size of numerical errors in $\partial_n \phi_j$; the key point is that there is a *continuum* of values [see error bars in Fig. 12(a)] which extends from $O(1)$ down to exponentially small values. Roughly 0.75% of the total number of modes fall within each decade from 10^{-2} to 10^{-8} . We believe that in the absence of numerical errors a similar distribution would extend down many tens of orders of magnitude.

Percival’s conjecture would imply that the sequence $\{f_j\}_{j=1 \dots \infty}$ has (for all but a set of vanishing measure) two limit points: zero (for regular modes), and some positive constant (for ergodic modes). Even though most mode numbers are large ($\sim 10^4$) the upper cluster still has a wide standard deviation of 0.1 (its mean is 0.39); this is in line with our recent work confirming the slow algebraic semiclassical convergence of matrix elements.¹⁸

We would like to test whether the relative mode frequencies of regular versus ergodic modes are in proportion to the corresponding classical phase-space volumes. We categorize modes by defining them as “regular” if $f_j < 0.1$. This choice of cutoff value is necessarily a compromise between lying below the whole ergodic peak yet capturing the full dynamic range of regular modes. This gives a fraction $\alpha_{\text{reg}} := n_{\text{reg}}/n = 7178/16\,061 = 0.4469 \dots$ of regular modes, which is only 1.7% less than the integrable phase space fraction $\mu_{\text{reg}} = 0.4549 \dots$ (computed in Appendix B). Assuming that each regular mode counted arose randomly and independently due to some underlying rate (fraction of level density), we may associate a standard error of $\sqrt{n_{\text{reg}}(n - n_{\text{reg}})/n^3} = 0.004$ with the measured fraction. Thus the discrepancy is only 2 sigma, not inconsistent with the (null) hypothesis that $\alpha_{\text{reg}} = \mu_{\text{reg}}$. To check whether this result persists semiclassically we computed a smaller set of $n=615$ high-lying modes sampled from the range $500 < k_j < 750$, up to mode number $j \approx 10^5$, and found $\alpha_{\text{reg}} = 0.441 \pm 0.015$, again consistent with Percival’s conjecture.

A. Results and model for dynamical tunneling

The continuum of matrix element values in Fig. 12(a) is a manifestation of dynamical tunneling,²⁹ quantum coupling between regular and ergodic invariant phase space regions. This has recently been seen in mushroom microwave cavity modes,³ and these authors raised the question as to the mechanism for tunneling in this shape. We address this by proposing and numerically testing a simple such model. First we notice that the density of $\ln f_j$ is roughly constant (in the range $f_h > 10^{-8}$ where numerical errors are negligible). This suggests a coupling strength which is the *exponential* of some uniformly distributed quantity. We may ask whether this density is dependent on eigenvalue magnitude (energy); Fig. 12(b) shows that the density appears to die as $E^{-1/3}$,

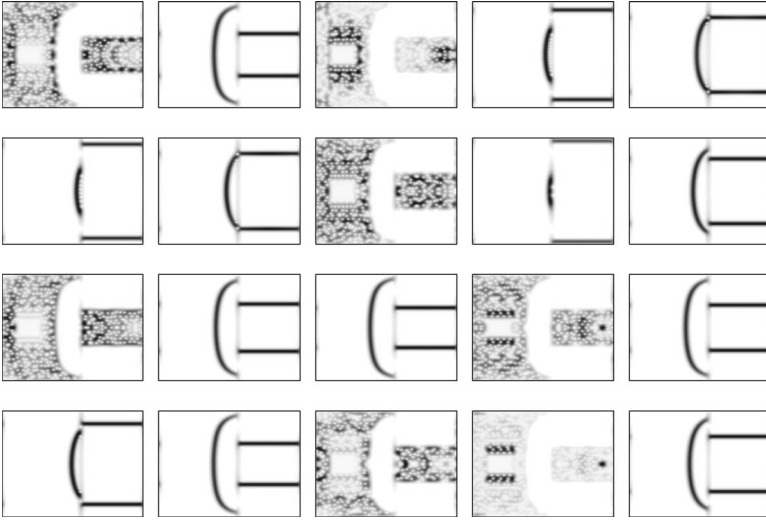


FIG. 11. Husimi distributions $H_{\partial_n \phi, \sigma}(q, p)$ of the 20 high-eigenvalue modes shown in Fig. 9, and in the same order. The q and p axes are as in Fig. 10.

consistent with the expectation that all f_j values for regular modes vanish in the semiclassical limit.

Our model is to assume that f_j values are controlled by a matrix element γ_j giving the rate of dynamical tunneling from the regular to the ergodic region. Each regular mode closely approximates an (n, m) -mode of the quarter disk, which are the product of angular function $(2/\sqrt{\pi})\sin m\theta$ and radial function

$$\psi_{mn}(r) = \frac{\sqrt{2}}{RJ'_m(k_{mn}R)} J_m(k_{mn}r), \quad (11)$$

where $n=1, 2, \dots$ is the radial mode number and $m=2, 4, \dots$ is the angular mode number, and $k_{mn}R$ is the argument of the n th zero of the J_m Bessel function. Quarter-disk eigenwavenumbers are k_{mn} . The normalization is $\int_0^R |\psi_{mn}(r)|^2 r dr = 1$. A wavepacket initially launched from such a disk mode will, in the mushroom, leak into the ergodic region due to the openness of the connection into the foot. We take the rate proportional to the probability mass of ψ_{mn} “colliding” with the foot,

$$\gamma_j := \int_0^{b/2} |\psi_{mn}(r)|^2 r dr = \frac{4}{[k_{mn}RJ'_m(k_{mn}R)]^2} \sum_{l=0}^{\infty} (m+1+2l) \left| J_{m+1+2l}\left(\frac{b}{2}k_{mn}\right) \right|^2 \quad (12)$$

where we used [Ref. 46, Eq. (11.3.2)] to rewrite the integral.

This model is similar to that proposed recently by Bäcker *et al.*³¹ (in our case the “fictitious integrable system” is the quarter-disk). γ_j is exponentially small only when the Bessel function turning point lies at a radius greater than $b/2$; at eigenvalue E this occurs for $b\sqrt{E}/(2m) < 1$.

We compare in Figs. 13(a) and 13(b) f_j values for regular against γ_j values computed using all relevant (m, n) quantum numbers for the quarter-disk. It is clear that although the densities are similar, f_j is irregularly distributed, whereas γ_j values fall on a regular lattice. However, upon closer examination there is a strong correlation. We attempted to match each disk mode (m, n) seen in panel (b) with its corresponding mushroom mode j as seen in panel (a); in most of the 1051 cases there was a very clear match, with relative eigenvalue difference $|E_j - k_{mn}^2|/E_j < 10^{-4}$ in 90% of the cases, and $|E_j - k_{mn}^2|/E_j < 3 \times 10^{-6}$ in 74% of the cases. (Note that, although it is not needed for our study, it would likely be possible to improve the fraction matched using data from $\partial_n \phi_j$.) As shown in panel (c), f_j values are quite correlated with the γ_j values of their matched mode. Note that an overall prefactor of $c=15$ was included to improve the fit. The resulting ratio f_j/γ_j is shown in panel (d), and has a spread of typically a factor 10^2 . Since this is much less than the spread of 10^8 in the original matrix elements, this indicates that the above model is strongly predictive of dynamical tunneling strength, mode for mode. We suggest the remaining variation, and the value of c , might be explained by varying eigenvalue gaps (resonant tunneling) between quarter-disk

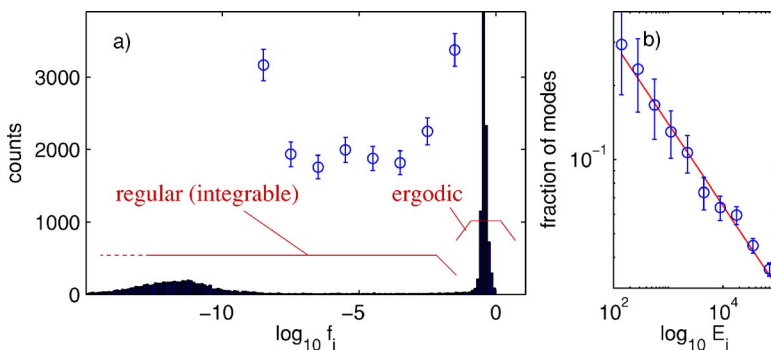


FIG. 12. (Color online) (a) Histogram of the logarithm of f_j , the “foot-sensing” matrix element (10), for the first 16 061 odd modes. Error bars show counts of f_j lying in each decade (errors assuming independent counts), on a vertical scale magnified by a factor 15. (b) Fraction of modes with $10^{-8} < f_j < 10^{-2}$ lying in logarithmically spaced E_j intervals (error bars), compared to power law $E^{-1/3}$ (solid line).

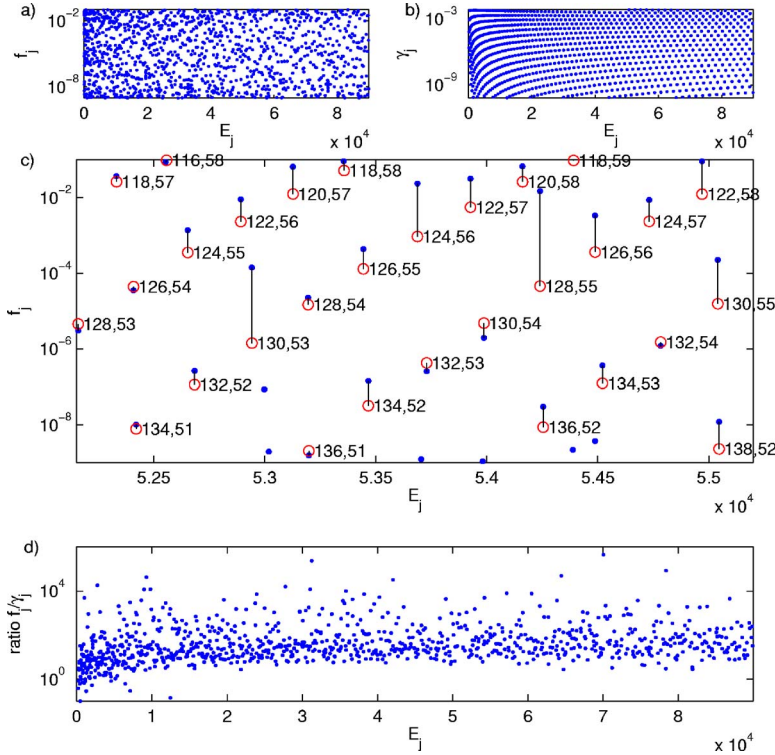


FIG. 13. (Color online) (a) Distribution of matrix elements f_j for regular modes, as a function of eigenvalue E_j . (b) Corresponding rates γ_j predicted by the model in the text. (c) Zoom of (a), showing f_j (dots) connected by vertical lines to best-matching values of $c\gamma_j$ (circles labeled by disk quantum numbers m, n), using constant $c=15$. (d) Ratio f_j/γ_j for all matched pairs.

and ergodic modes (such variation is discussed in Ref. 30), although this is an open question. Also in this simple model it is clear from the E -dependence in panel (d) that there are algebraic prefactors that should be included in a more detailed model.

Using the model we may predict the decay $\sim E^{-1/3}$ in the density of f_j values reported above, by returning to the sum in Eq. (12). For regular modes where $\gamma_j \ll 1$, the Bessel functions in the $l \geq 1$ terms have turning points successively further away from $b/2$, thus the sum may be approximated by the $l=0$ term (this has been checked numerically). We make the approximation that the turning point is close to $b/2$, that is $\varepsilon \ll 1$, where

$$\varepsilon := 1 - \frac{bk_{mn}}{2m}. \quad (13)$$

We focus on the exponentially small behavior of γ_j and drop algebraic prefactors. In Eq. (12) using Debye's asymptotics for the Bessel function [Ref. 46, Eq. (9.3.7)] and keeping leading terms for small $\varepsilon > 0$ gives

$$g := -\ln \gamma_j \approx (\text{const}) + \frac{1}{2} \ln \varepsilon + \ln k_{mn} + \frac{4\sqrt{2}}{3} m \varepsilon^{3/2}. \quad (14)$$

(This can be interpreted as the tail of the Airy approximation to the Bessel.) For fixed $\varepsilon \ll 1$ we need keep only the last term as $m \rightarrow \infty$. Fixing m while increasing n by 1 causes a small wavenumber change $k_{m,n+1} - k_{mn} \approx \pi/(p_0 R)$, causing via Eq. (13) a change $\Delta \varepsilon \approx -\pi b/(2mp_0 R)$, which in turn causes via Eq. (14) a change

$$\Delta g \approx -\pi \sqrt{2\varepsilon}/(p_0 R) \approx -\frac{\pi}{p_0 R} \left(\frac{3g}{2m} \right)^{1/3}, \quad (15)$$

where in the last step we expressed ε in terms of the asymptotic for g . Realizing that, for $\varepsilon \ll 1$ we have $m \approx bk_{mn}/2 = b\sqrt{E}/2$, and that adjacent curves of constant m in the (E, g) -plane are separated in E by $\Delta E \approx 8\sqrt{E}/b$, gives our result, the density of points in the (E, g) -plane,

$$d(E, g) = \frac{1}{|\Delta g \Delta E|} \approx \frac{p_0 R}{8\pi} \left(\frac{b^4}{3gE} \right)^{1/3}. \quad (16)$$

Recall that Figs. 13(a)–13(c) illustrate the (E, g) -plane. In Fig. 12(a) small dynamic range and counting statistics prevents this weak dependence of density on g from being detected. However the main conclusion from Eq. (16) is that the density of γ_j (and hence f_j) values lying in any fixed interval scales asymptotically as $E^{-1/3}$, in agreement with Fig. 12(b).

VI. LEVEL SPACING DISTRIBUTION AND LEVEL DENSITY FLUCTUATION

We show the nearest-neighbor spacing distribution (NNDS) of the complete set of the first $n=16\,061$ eigenvalues of odd-symmetric modes E_j with $k_j < 300$, in Fig. 14(a). Spacings were unfolded in the standard way,³² thus a histogram of $s_j := (E_{j+1} - E_j)/\bar{E}$, where \bar{E} is the mean level spacing, was collected. This is compared in the figure against the Berry-Robnik prediction⁴⁷ for a mixed system with a single regular component (of phase-space fraction $\mu_{\text{reg}}=0.4549\cdots$) and single ergodic component. The agreement is excellent, with deviations consistent with the standard error for each

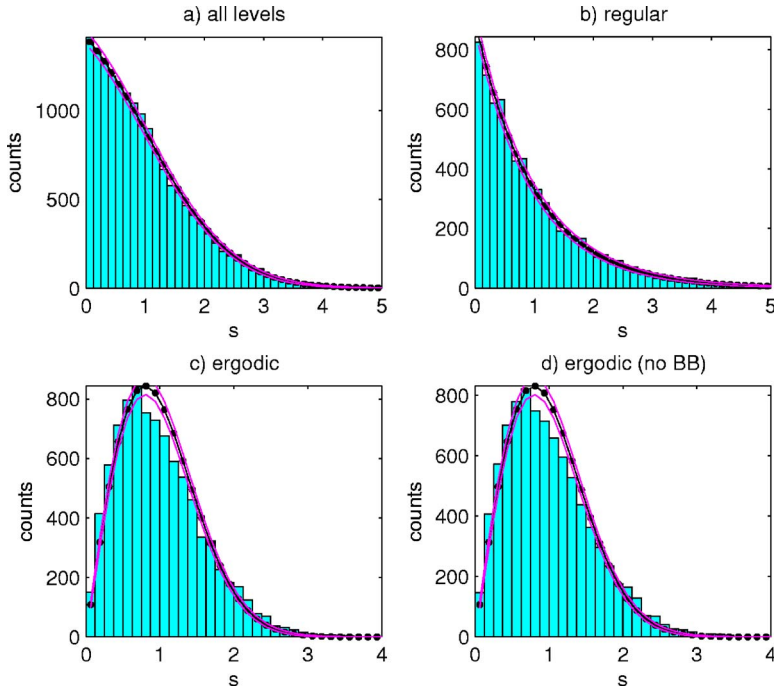


FIG. 14. (Color online) Nearest-neighbor spacing distributions (NNDS) $p(s)$ for the 16 061 modes with $k_j < 300$, estimated via a histogram with bins of width $\Delta s = 0.125$. Data (in counts per bin) are shown by bars. Predictions are shown by dots, with ± 1 standard error (solid lines above and below). (a) All modes vs Berry-Robnik formula; (b) regular modes vs Poissonian formula e^{-s} ; (c) ergodic modes including BB modes vs Wigner's approximate GOE formula $(\pi/2)se^{-\pi s^2/4}$, and (d) ergodic modes with BB modes removed using the categorization in Sec. VI vs the same.

bin count. In their recent work Dietz *et al.*³ claim that there is a dip in the NNDS around $s=0.7$ associated with the super-shell structure in the hat (two periodic orbits of close lengths). Their choice of mushroom shape differs from ours only in the foot. Our results, computed using over 16 times their number of levels, show no such dip. This suggests that their observed dip is a statistical anomaly, or that it does not carry over to the rectangular-foot mushroom and therefore is not associated with the hat.

In order to study this further we computed the partial NNDS associated with regular or ergodic modes, categorized using the method of Sec. V. Regular modes [Fig. 14(b)] fit the Poisson level spacing distribution well. Ergodic modes [Fig. 14(c)] fit Wigner's standard approximate form for the GOE distribution reasonably well, however there are visible deviations; the data systematically favors small spacings $s < 0.75$ while disfavoring intermediate spacings $0.75 < s < 1.6$. This can be quantified by comparing 0.392, the fraction of spacings with $s < 0.75$, to 0.357, the corresponding fraction predicted using the Wigner distribution. Using the normal approximation to the binomial distribution, this discrepancy is nearly 7σ and is thus statistically very significant (similar conclusions are reached by the standard Kolmogorov-Smirnov test for comparing distributions). We conjecture that, as with mode intensities discussed above, the discrepancy is another manifestation of slow convergence to the semiclassical limit.

One difference between our mushroom and that of Dietz *et al.* is that our foot supports BB orbits and theirs does not. Therefore to eliminate this as a cause of difference, in Fig. 14(d) we show the ergodic NNDS with BB modes removed. Here BB modes were identified as those with $f_j > 0.7$ but small integral on the base of the foot, namely,

$\int_0^{1/2} (\mathbf{n} \cdot \mathbf{r}) |\partial_n \phi_j|^2 dq < 0.1$; the BB subset comprises only 0.8% of the total. The difference between panels (c) and (d) is barely perceptible, indicating that BB modes are not a significant contribution in our setting.

Finally, in Fig. 15 we show the amplitude spectrum $\tilde{\rho}(l) := \sum_{j=1}^n e^{ik_j l}$ of the density of states, which highlights contributions from periodic orbits of length l . Panel (a) shows all levels, while (b) and (c) shows the contribution only of levels categorized as either regular or ergodic, according to the above method. The periodic peaks at the integers in panel (a) [and absent in (b)] are due to the BB mode in the foot. As expected, (b) contains only the regular clusters of peaks associated with hat orbits which unfold to polygons in the disk. Each cluster of peaks has an upper limit point at multiples of $\pi R = 3\pi/2$ corresponding to whispering-gallery rays. It is interesting that (c) contains contributions not only from UPOs but from all the peaks of (b) too.

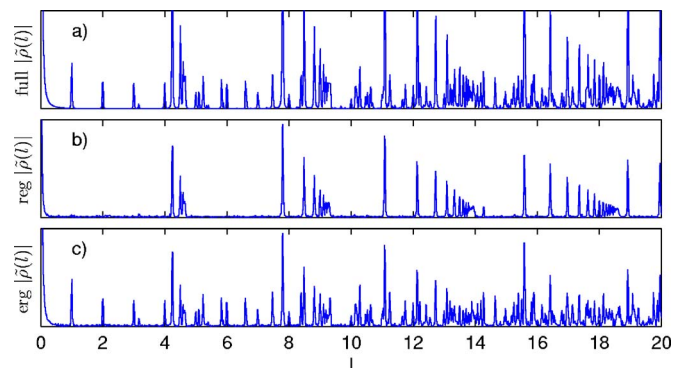


FIG. 15. (Color online) Absolute value of the Fourier transform $\tilde{\rho}(l)$ of the density of states $\rho(k) := \sum_{j=1}^n \delta(k - k_j)$, vs orbit length l , for (a) all eigenvalues lying below $k_j < 300$, (b) regular modes only, (c) ergodic modes only.

VII. CONCLUSION

We have presented the first known high-lying eigenmode calculations of Bunimovich's mushroom, which has unusually simple divided phase space without KAM hierarchy. Using a basis set adapted to the re-entrant corner, the Method of Particular Solutions achieves very high accuracy for low modes, and the scaling method enables us to find high modes orders of magnitude more efficiently than any other known numerical approach, allowing the lowest $n=16\,061$ odd modes to be computed in reasonable time. Since statistical estimation errors scale as $1/\sqrt{n}$, we are therefore able to reach the 1% level for many quantities.

Chaotic modes and Husimi functions have been shown to be nonuniform and scarred even at mode number $\approx 45\,000$, evidence that the semiclassical limit is reached very slowly. Using a separation into regular versus chaotic modes, Percival's conjecture has been verified to within 2%. A new model for dynamical tunneling (similar to that of Bäcker *et al.*³¹) has been described, and shown to predict the chaotic component of predominantly regular modes to within a factor of roughly an order of magnitude (over a range of 10^8). Its prediction (via Bessel asymptotics) that the density of occurrence of modes which are regular-chaotic superpositions dies asymptotically like $E^{-1/3}$ agrees well with the first known measurement of this density.

Our study of nearest-neighbor eigenvalue spacing finds good agreement with the Berry-Robnik distribution, and for the regular subset, good agreement with the Poisson distribution. The ergodic subset shows statistically significant deviations from Wigner's GOE approximation, favoring small spacings. However we find no evidence for the dip reported at $s=0.7$ by Dietz *et al.*;³ recall we study over 16 times their number of modes.

This study is preliminary, and raises many interesting questions: Can our model for dynamical tunneling be refined to give agreement at the impressive level found in quantum maps?³¹ Does the ergodic level-spacing distribution eventually tend to the GOE expectation? Finally, can spectral manifestations of stickiness^{11,12} be detected?

ACKNOWLEDGMENTS

We thank Mason Porter, Eric Heller, and Nick Trefethen for stimulating discussions and helpful advice. A.H.B. is partially funded by NSF Grant No. DMS-0507614. T.B. is supported by the Engineering and Physical Sciences Research Council Grant No. EP/D079403/1.

APPENDIX A: HUSIMI TRANSFORM

We define the Husimi transform⁴⁸ of functions on \mathbb{R} , for convenience reviewing the coherent state formalism in dimensionless (\hbar -free) units. Given a width parameter (phase space aspect-ratio) $\sigma > 0$, it is easy to show that the annihilation operator

$$a := \frac{1}{\sqrt{2}} \left(\frac{q}{\sigma} + \sigma \partial_q \right) \quad (\text{A1})$$

has a kernel spanned by the L^2 -normalized Gaussian $\psi_0(q) := (\pi\sigma^2)^{-1/4} e^{-q^2/2\sigma^2}$. We work in $L^2(\mathbb{R})$, in which the Hermitian adjoint of a is $a^\dagger = (q/\sigma - \sigma \partial_q)/\sqrt{2}$. From the commutator $[a, a^\dagger] = 1$ it follows, $\forall z \in \mathbb{C}$, that the coherent state

$$\psi_z := e^{-|z|^2/2} e^{za^\dagger} \psi_0 \quad (\text{A2})$$

is an eigenfunction of a with eigenvalue z . The fact that it is L^2 -normalized requires the Hermite-Gauss normalization $\|(a^\dagger)^n \psi_0\|_2^2 = n!$, $\forall n \in \mathbb{N}$, which can be proved by induction. The Bargmann representation^{49,50} of a function $v: \mathbb{R} \rightarrow \mathbb{C}$ is then $\langle \psi_z, v \rangle$; the Husimi representation is its squared magnitude $H_{v,\sigma}(z) := |\langle \psi_z, v \rangle|^2$. We need a more explicit form than Eq. (A2). $\psi_z = e^{za^\dagger - z} a \psi_0$ follows by the Baker-Campbell-Hausdorff formula $e^{A+B} = e^{-[A,B]/2} e^A e^B$ for $[[A,B], A] = [[A,B], B] = 0$. Applying this formula again and writing $z := (q_0/\sigma + i\sigma k_0)/\sqrt{2}$ where $q_0, k_0 \in \mathbb{R}$ gives

$$\psi_z(q) = e^{ik_0 q_0/2} e^{ik_0 q} \psi_0(q - q_0). \quad (\text{A3})$$

This shows that the coherent state is localized in position (around q_0) and wavenumber (around k_0), thus the Husimi is a microlocal (phase space) representation,

$$H_{v,\sigma}(q_0, k_0) := \left| \int_{-\infty}^{\infty} v(q) e^{ik_0 q} \psi_0(q - q_0) dq \right|^2. \quad (\text{A4})$$

This is also known as the Gabor transform or spectrogram (windowed Fourier transform), and it can be proven equal to the Wigner transform convolved by the smoothing function ψ_0^2 . Given a normal-derivative function $\partial_n \phi_j$ we periodize it in order to apply the above. We also scale the wavenumber by k_j , thus the Birkhoff momentum coordinate is $p = k_0/k_j$.

APPENDIX B: INTEGRABLE PHASE-SPACE FRACTION

The total phase space (restricting to the unit-speed momentum shell) has volume $V_{\text{tot}} = \text{vol}(\Omega' \times S^1) = 2\pi \text{vol } \Omega' = 2\pi(ab/2 + \pi R^2/4)$. Define the function $\alpha(\mathbf{r}) := 2\pi - 4 \sin^{-1}[b/2d(\mathbf{r})]$, where $d(\mathbf{r})$ is the distance from \mathbf{r} to the center point q_c . When \mathbf{r} is in the hat and $d(\mathbf{r}) \in [b/2, R]$, $\alpha(\mathbf{r})$ gives the measure of the set of angles in S^1 for which orbits launched from \mathbf{r} are integrable (i.e., never leave the annulus $d(\mathbf{r}) \in [b/2, R]$). The regular phase space volume is found by integrating $\alpha(\mathbf{r})$ over the quarter-annulus using polar coordinates (ρ, ϕ) ,

$$\begin{aligned} V_{\text{reg}} &= \int_0^{\pi/2} d\phi \int_{b/2}^R \alpha(\rho) \rho d\rho \\ &= \frac{\pi^2}{2} \left(R^2 - \frac{b^2}{4} \right) - 2\pi \int_{b/2}^R \rho \sin^{-1} \frac{b}{2\rho} d\rho \\ &= \pi R^2 \left(\cos^{-1} \frac{b}{2R} - \frac{b}{2R} p_0 \right). \end{aligned}$$

The same result is given without calculus using the space of oriented lines in a full annulus, that is, $4V_{\text{reg}} = 2\pi$ times the area of the segments $[(x, y): x^2 + y^2 < R^2, |y| > b/2]$. For our parameters we get $\mu_{\text{reg}} := V_{\text{reg}}/V_{\text{tot}} = 0.4549 \dots$.

- ¹L. A. Bunimovich, *Chaos* **11**, 802 (2001).
- ²D. D. de Menezes, M. Jar E. Silva, and F. M. de Aguiar, *Chaos* **17**, 023116 (2007).
- ³B. Dietz, T. Friedrich, M. Miski-Oglu, A. Richter, and S. Schäfer, *Phys. Rev. E* **75**, 035203 (2007).
- ⁴I. C. Percival, *J. Phys. B* **6**, L229 (1973).
- ⁵M. C. Gutzwiller, "Chaos in classical and quantum mechanics," Vol. 1 in *Interdisciplinary Applied Mathematics* (Springer-Verlag, New York, 1990).
- ⁶S. De Bièvre, "Second Summer School in Analysis and Mathematical Physics (Cuernavaca, 2000)," Vol. 289 in *Contemporary Mathematics* (Amer. Math. Soc., Providence, 2001), pp. 161–218.
- ⁷S. Zelditch, in *Elsevier Encyclopedia of Mathematical Physics* (Academic, New York, 2006); arXiv:math-ph/0503026.
- ⁸Y. G. Sinai, *Not. Am. Math. Soc.* **51**, 412 (2004).
- ⁹Y. G. Sinai, *Usp. Mat. Nauk* **25**, 141 (1970).
- ¹⁰M. A. Porter and S. Lancel, *Not. Am. Math. Soc.* **53**, 334 (2006).
- ¹¹E. G. Altmann, A. E. Motter, and H. Kantz, *Chaos* **15**, 033105 (2005).
- ¹²E. G. Altmann, A. E. Motter, and H. Kantz, *Phys. Rev. E* **73**, 026207 (2006).
- ¹³J. R. Kuttler and V. G. Sigillito, *SIAM Rev.* **26**, 163 (1984).
- ¹⁴A. Dhar, D. Madhusudhana Rao, U. Shankar N., and S. Sridhar, *Phys. Rev. E* **68**, 026208 (2003).
- ¹⁵A. Bäcker, "The mathematical aspects of quantum maps" Vol. 618 in *Lecture Notes in Physics* (Springer, Berlin, 2003), pp. 91–144.
- ¹⁶E. Vergini and M. Saraceno, *Phys. Rev. E* **52**, 2204 (1995).
- ¹⁷A. H. Barnett, Ph.D. thesis, Harvard University (2000), available at http://www.math.dartmouth.edu/~ahb/thesis_html/.
- ¹⁸A. H. Barnett, *Commun. Math. Phys.* **59**, 1457 (2006).
- ¹⁹E. J. Heller, *Phys. Rev. Lett.* **53**, 1515 (1984).
- ²⁰F. Faure, S. Nonnenmacher, and S. De Bièvre, *Commun. Math. Phys.* **239**, 449 (2003).
- ²¹A. I. Schnirelman, *Usp. Mat. Nauk* **29**, 181 (1974).
- ²²Y. Colin de Verdière, *Commun. Math. Phys.* **102**, 497 (1985).
- ²³S. Zelditch, *Duke Math. J.* **55**, 919 (1987).
- ²⁴S. Zelditch and M. Zworski, *Commun. Math. Phys.* **175**, 673 (1996).
- ²⁵A. Hassell and S. Zelditch, *Commun. Math. Phys.* **248**, 119 (2004).
- ²⁶A. Bäcker, S. Fürstberger, and R. Schubert, *Phys. Rev. E* **70**, 036204 (2004).
- ²⁷G. Carlo, E. Vergini, and A. J. Fendrik, *Phys. Rev. E* **57**, 5397 (1998).
- ²⁸J. Marklof and S. O'Keefe, *Nonlinearity* **18**, 277 (2005).
- ²⁹M. J. Davis and E. J. Heller, *J. Chem. Phys.* **75**, 246 (1981).
- ³⁰S. D. Frischat and E. Doron, *Phys. Rev. E* **57**, 1421 (1998).
- ³¹A. Bäcker, R. Ketzmerick, S. Löck, and L. Schilling, preprint (2007), arXiv:0707.0217 [nlin.CD].
- ³²O. Bohigas, *Chaos et Physique Quantique (Les Houches, 1989)* (North-Holland, Amsterdam, 1991), pp. 87–199.
- ³³C. B. Moler and L. E. Payne, *SIAM (Soc. Ind. Appl. Math.) J. Numer. Anal.* **5**, 64 (1968).
- ³⁴J. R. Kuttler and V. G. Sigillito, *SIAM J. Math. Anal.* **9**, 768 (1978).
- ³⁵A. H. Barnett, "Improved inclusion of high-lying Dirichlet eigenvalues with the method of particular solutions" (unpublished).
- ³⁶T. Betcke, "The generalized singular value decomposition and the method of particular solutions" (2006), preprint, submitted to *SIAM J. Sci. Comp.*
- ³⁷E. J. Heller, in *Chaos et Physique Quantique (Les Houches, 1989)* (North-Holland, Amsterdam, 1991), pp. 547–664.
- ³⁸P. R. Garabedian, *Partial Differential Equations* (Wiley, New York, 1964).
- ³⁹L. Fox, P. Henrici, and C. Moler, *SIAM (Soc. Ind. Appl. Math.) J. Numer. Anal.* **4**, 89 (1967).
- ⁴⁰T. Betcke and L. N. Trefethen, *SIAM Rev.* **47**, 469 (2005).
- ⁴¹M. Galassi *et al.*, *GNU Scientific Library Reference Manual*, <http://www.gnu.org/software/gsl/>.
- ⁴²A. R. Barnett, D. H. Feng, J. W. Steed, and L. J. B. Goldfarb, *Comput. Phys. Commun.* **8**, 377 (1974).
- ⁴³W. H. Press, S. A. Teukolsky, W. T. Vetterling, and B. P. Flannery, *Numerical Recipes in C* (Cambridge University Press, Cambridge, 2002).
- ⁴⁴F. Rellich, *Math. Z.* **46**, 635 (1940).
- ⁴⁵A. Bäcker, S. Fürstberger, R. Schubert, and F. Steiner, *J. Phys. A* **35**, 10293 (2002).
- ⁴⁶M. Abramowitz and I. A. Stegun, *Handbook of Mathematical Functions with Formulas, Graphs, and Mathematical Tables*, 10th ed. (Dover, New York, 1964).
- ⁴⁷M. V. Berry and M. Robnik, *J. Phys. A* **17**, 2413 (1984).
- ⁴⁸J.-M. Tualle and A. Voros, *Chaos, Solitons Fractals* **5**, 1085 (1995).
- ⁴⁹V. Bargmann, *Commun. Pure Appl. Math.* **14**, 187 (1961).
- ⁵⁰V. Bargmann, *Commun. Pure Appl. Math.* **20**, 1 (1967).
- ⁵¹J. Rauch, *Am. Math. Monthly* **85**, 359 (1978).
- ⁵²S. A. Fulling and P. Kuchment, *Inverse Probl.* **21**, 1391 (2005).